Technical sheet :

# MRT 1645 75

VISION

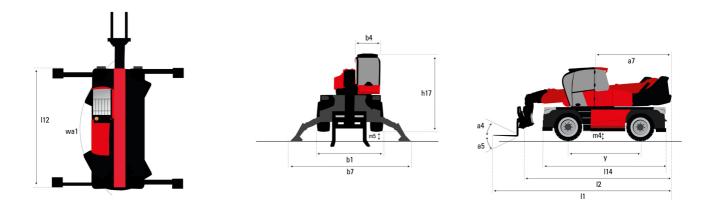




IRT 1645 75	Created on	16 October	2023 at	08:30:44	UTC
-------------	------------	------------	---------	----------	-----

	mrt 1645 75 Created o	MRT 1645 75 Created on 16 October 2023 at 08:30:44 UT		
Capacities		Metric		
Max. capacity		4500 kg		
Max. lifting height		15.80 m		
Max. outreach		13.50 m		
Weight and dimensions				
Overall length (with forks)	1	7.58 m		
Length to face of forks	12	6.38 m		
Overall width	b1	2.42 m		
Overall height	h17	3.04 m		
Overall cab width	b4	0.96 m		
Ground clearance	m4	0.37 m		
Wheelbase	У	2.43 m		
Tilt-up angle	a4	12 °		
Tilt-down angle	a5	105 °		
Turret rotation		400 °		
Overall weight		13305 kg		
Forks length / width / section	l / e / s	1200 mm x 125 mm x 50 mm		
Wheels				
Standard tyres		405/70-20		
Drive wheels (front / rear)		2/2		
Steering mode	2	wheel steer, 4 wheel steer, Crab mode		
Stabilisers				
Stabs Type		Wing Type		
Controls with stabs	Stat	os Commands Individual or Simultaneous		
Engine				
Engine brand		Deutz		
Engine norm		Stage V / Tier 4		
Engine model		TCD 3.6 L4		
I.C. Engine power rating / Power (kW)		75 Hp / 55.40 kW		
Max. torque / Engine rotation (min)		405 Nm @ 1300 rpm		
Number of cylinders - Capacity of cylinders		4 - 3620 cm <sup>3</sup>		
Engine cooling system		Water cooled		
Electric circuit				
Number of batteries / Battery voltage		2 x 12 V		
12V Battery capacity		120 Ah		
Battery starting current		(EN)850 A		
Transmission				
Transmission type		Hydrostatic		
Number of gears (forward / reverse)		2/2		
Max. travel speed		25 km/h		
Drawbar pull		9400 daN		
Parking brake		Automatic negative parking brake		
Service brake	UII-III	nmersed multi-discs braking on front & rear axles		
Performances				
Gradeability (laden / unladen)		44.50 % / 44.50 %		
Hydraulics				
Hydraulic pump type		Variable displacement pump		
Hydraulic flow		116 l/min		
Hydraulic Pressure		275 bar		
Tank capacities				
Engine oil		11		
Hydraulic oil		144 I		
Fuel tank		130 l		
Noise and vibration				
Noise at driving position (LpA)		68 dB		
Environmental noise (LwA)		106 dB		
Vibration to whole hand/arm		< 2.50 m/s²		
Miscellaneous				
Steering wheels (front / rear)		2/2		
Controls		2 Joysticks		
Safety cab homologation		Cabin ROPS - FOPS Level 2		
Attachment recognition system (E-Reco)		Standard		

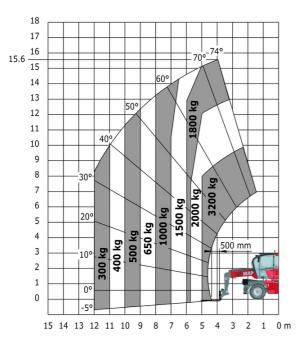
### MRT 1645 75 - Dimensional drawing



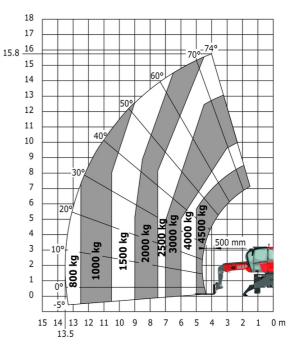
Other data		Metric
Length of frame	114	4.67 m
Wheelbase	у	2.43 m
Ground clearance	m4	0.37 m
Counterweight offset (turret at 90°)	а7	2.50 m
Tilt-up angle	a4	12 °
Tilt-down angle	а5	105 °
Overall length at stabilisers	112	4.41 m
External turning radius (over tyres)	Wa1	3.92 m
Overall width with stabilisers extended	b7	4.01 m
Overall height	h17	3.04 m
Ground clearance under front tires on stabilizers	m5	0.18 m

#### MRT 1645 75 - Load chart

#### Machine on tyres with forks Metric

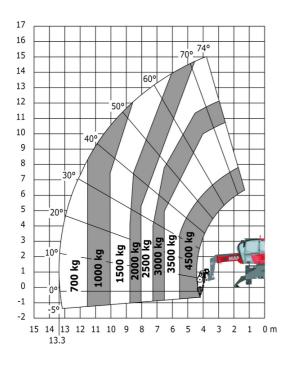


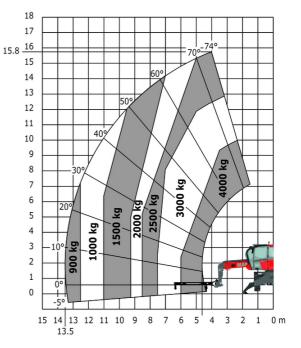
## Machine on lowered stabilisers with forks Metric



Machine on lowered stabilisers with winch 5000 kg Metric

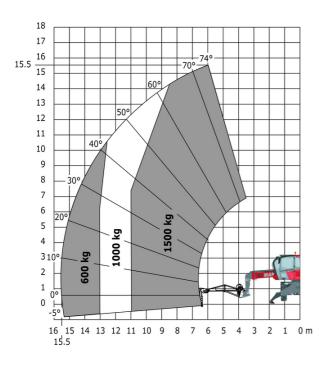
Machine on lowered stabilisers with 4000 kg jib (Metric)

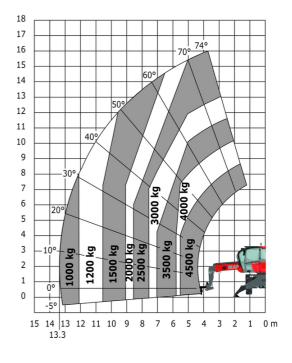




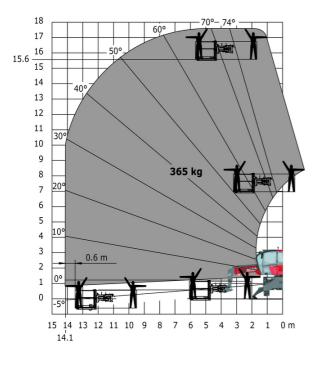
Machine on lowered stabilisers with 1500 kg jib with wincl (Metric)

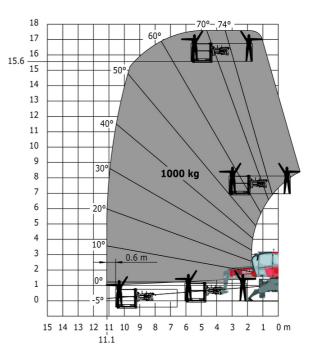
Machine on lowered stabilisers with 1500 kg jib with winch Machine on lowered stabilisers with hook 5000 kg (Metric)





Machine on lowered stabilisers with 365 kg platform Metric Machine on lowered stabilisers with 1000 kg platform Metric







Head Office B.P. 249 - 430 rue de l'Aubinière 44150 Ancenis Cedex - France Tel: +33 (0)2 40 09 10 11 - Fax: +33 (0)2 40 09 10 97 www.manitou.com



This publication provides a description of the configuration versions and options for Manitou products, which may differ for equipment. The equipment presented in this brochure may be part of a series, as an option, or it may not be available, depending on the versions. Manitou reserves the right, at any time and without notice, to amend the specifications described and represented. The specifications provided do not bind the manufacturer. For more details, please contact your Manitou agent. This is not a contractually binding document. The presentation of the products is not contractually binding. List of specifications non-exhaustive. The logos as well as the visual identity of the company are owned by Manitou and cannot be used without authorisation. All rights reserved. The photos and diagrams contained in this brochure are only provided for consultation and information purposes.

MANITOU BF SA - Limited company with board of directors - Share capital: 39,668,399 euros - 857 802 508 RCS Nantes